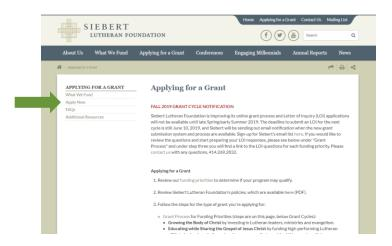


- Go to siebertfoundation.org/apply
- Click Online Portal on the left sidebar



Enter Login information

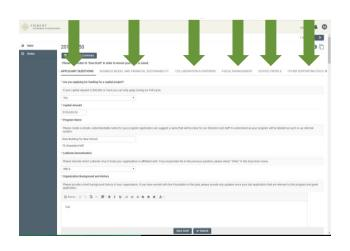




- Under Current Application click Draft Applications
  - You will only be able to open a Draft Application after Siebert has approved your LOI
- Open the Application you would like to complete

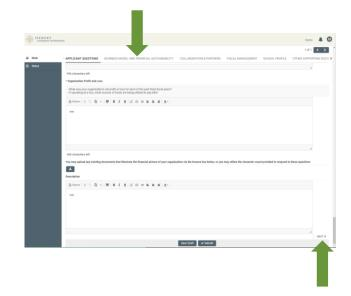


 Fill in All Required Fields on the Application and complete the questions under each tab across the top of the application

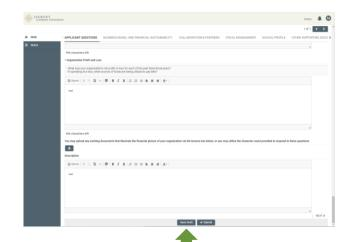




 To move from tab to tab use the NEXT link on the bottom right corner of the screen or click on the tab Name at the top



 Click Save Draft at the bottom of the page to save your work. This allows you to exit the Application, log off, and return to your saved Application later.





 If you miss completing a field, you will receive an error notification when you try to Submit the Application. Click on the error text and it will take you to that field in the Application for you to complete.



- When your Application is complete, click Submit
- You will receive an email from noreply@smartsimple.com with the subject "Grant Application Received"

